# **BAYPORT 41 & BAYPORT 36**

DIRECT VENT GAS FIREPLACES







### **Decorative Surrounds**

Sizes shown below: Bayport 41 / Bayport 36





32-1/4"

37-9/16" / 32-9/16"

**Rectangle Screen Front** with optional Black Enamel refractory

Screen Front available in Black

41-3/8" / 36-3/8"



**Rectangle Full Screen Front** with Black Enamel refractory Screen Front available in Black, **Brushed Stainless** 

41-3/8" / 36-3/8"



**Rectangle Full Screen Front** in Antique Copper Overlay with the Beach Accent Kit with Black Enamel refractory Screen Front available in Antique Copper, Brushed Nickel

45-3/4" / 40-3/4"



#### Portrait Screen Front\* with optional Black Enamel refractory Screen Front available in Black

\*Bayport 41: Safety screen requires the fireplace to be 2-1/4" above the hearth and 3" clearance from the outside edge to a sidewall. \*Bayport 36: Safety screen requires the fireplace to be 3" above the hearth and 3" clearance from the outside edge to a sidewall.











34-3/4" / 32-1/4"



34-3/4" / 32-1/4"




**Prairie Screen Front**with optional Masonry refractory
Screen Front available in Black

**Arched Prairie Full Door** with optional Black Enamel refractory *Screen Front available in Black* 

Arched Mission Screen Front in Weathered Charcoal with Traditional Brick refractory Screen Front available in Vintage Bronze, Weathered Charcoal

Mission Screen Front in Vintage Bronze with Traditional Brick refractory Screen Front available in Vintage Bronze, Weathered Charcoal



### **Media & Refractory Options**



Log Set with Traditional Brick refractory



Birch Set with Masonry refractory




Crushed Glass with Enamel refractory



Driftwood/Rock (Optional Accent Media with Glass)



Beach Accent Kit (Optional Accent Media with Glass)



### **Glass Media**

#### **Crushed Glass**



Reflective Midnight Crushed Glass



Reflective Copper Crushed Glass

#### Crystals



Glacier



Black



Amber



Seabreeze

### **Burn Videos**



Bayport 41 Log



Bayport 41 Glass with Beach Accent Kit



Bayport 41 Birch Log



Bayport 36 Enamel Log



Bayport 36 Brick Log



Bayport 36 Birch Log



Bayport 36 Masonry Log

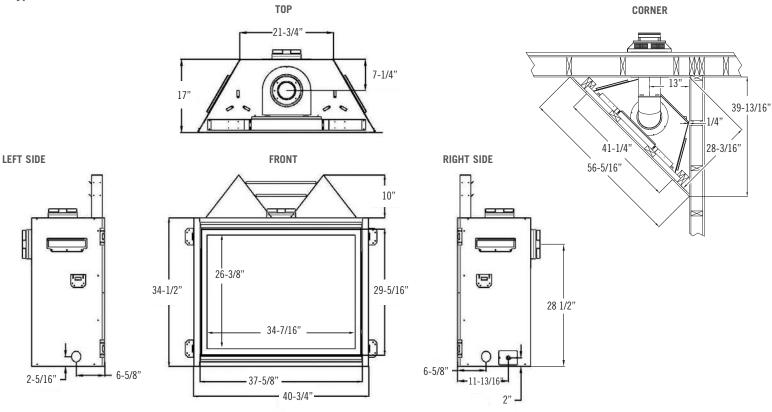


Bayport 36 Glass with Beach Accent Kit

### **Specifications**

The Bayport is available with traditional or birch log sets, or a contemporary glass media model. These models contain an IPI valve system and full-function remote control. The Bayport 36 with traditional logs (BAY-36-MV) is also available with a millivolt standing pilot system.

#### Bayport 41



#### **Clearances**

Model	Bayport 41	Bayport 36
Mantel 6" deep from appliance top	9"	8"
Mantel 6" deep from appliance top for RSF-2 ONLY	5"	5"
Top of appliance to 3/4" Trim	5-1/2"	4-1/2"
Top of appliance to 3/4" Trim for RSF-2 ONLY	1-1/2"	1-1/2"
From appliance left and right side stand-off	0"	0"
From appliance back stand-offs	0"	0"
From appliance corners	1/4"	1/4"
From appliance front	36"	36"
From appliance top to ceiling:	31"	30"
Appliance sides to adjacent sidewall	1"	3/4"

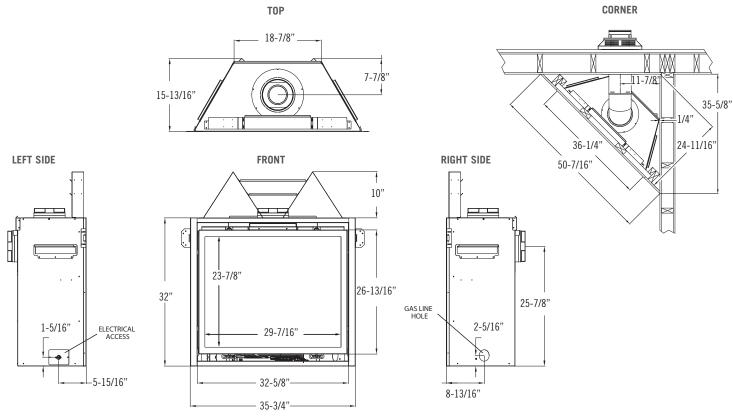
Model	Bayport 41	Bayport 36
Height	34-1/2"	32"
Width	40-3/4"	35-3/4"
Depth	17"	15-13/16"
Weight	200 lbs.	200 lbs.
Viewing Area	34-7/16" X 26-3/8"	29-7/16" X 23-7/8"
BTU NG High / Low	30,000 / 15,000	26,500 / 14,000
BTU LP High / Low	30,000 / 15,000	26,500 / 14,000
ENERGUIDE P.4 NG / LP	76.16% / 76.77%	66.61% / 71.09% 65.52% / 70.12% (MV)
Steady State NG / LP	77.96% / 78.04%	71% / 75%
AFUE % NG / LP	72.19% / 72.16%	70% / 74%
Valve System	IPI	IPI Millivolt (BAY 36-MV)
Black Enamel Refractory	Standard (BAY 41-G) Optional (BAY 41-L)	Standard (BAY 36-G) Optional (BAY 36-L, BAY 36-MV)
Optional Refractory	Brick (BAY 41-L) Masonry (BAY 41-L)	Brick (BAY 36-L, BAY-36-MV) Masonry (BAY 36-L, BAY-36-MV)
Accent Light Kit	Standard (BAY 41-G)	Standard (BAY 36-G)
Ember Light Kit	Standard (Bay 41-L)	Standard (Bay 36-L)
Glass Media	Required (Bay 41-G)	Required (Bay 36-G)
Accent Media	Optional Beach Accent Kit or Driftwood Rock (Bay-41 G)	Optional Beach Accent Kit or Driftwood Rock (Bay 36-G)
Ceramic Glass	Standard	Standard
Fan Kit Availability	Standard (Bay 41-L) Optional (Bay 41-G)	Standard (Bay 36-L) Optional (BAY 36-G, BAY 36-MV)
Finishing Trim Kit	Standard	Standard
Screen Front	Required	Required

#### Each unit factory tested

Refer to the installation manuals for complete installation & venting requirements. See additional mantel clearance configurations in the installation manual.

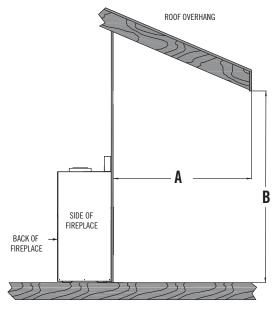
Note: Over time, antique copper will react with oxygen, heat, and other aspects of the environment and naturally change color, or patina.

#### **Bayport 36**

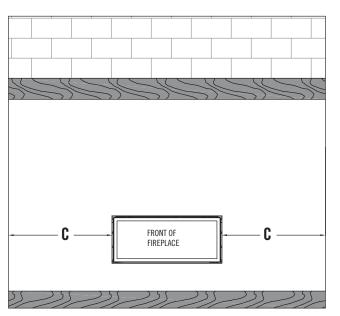


### **Outdoor Covered Fireplace Install**

- Fireplace operation is approved from 40 degrees F to 110 degrees F
- All wiring connections shall be in accordance with outdoor requirements of NECA NFPA 70
- All clearances and requirements in your appliance manual must be adhered to



The overhang (A) must be a minimum of 1/2 or greater of the roofline elevation (B) above the base of the fireplace.



The width of the overhang to each side of the appliance (C) must be a minimum of 1/2 or greater of the roofline elevation (B) above the base of the fireplace.

**EXAMPLE:** If roofline (B) is 10 ft. about the base of the fireplace, the overhang (A) must be 5 ft. or greater. The width of the overhang to EACH side of the fireplace (C) must be 5 ft. or greater.



**Accessories & Controls** 





The Komfort Kontrol remote gives you the ability to bring comfort and green technology all together into your home. With the Komfort Kontrol remote, all you have to do is decide a comfortable set point temperature on your remote and when the room temperature gets closer to the point you desire, the Komfort Kontrol remote will turn the flames down accordingly! And with our zone heating, you can save energy and enjoy time in the room you use the most by just turning down the central heat, setting your Komfort Kontrol remote, and enjoy your time around the fireplace with friends, family, or just a good book! That way you'll get to have heat where and when you need it while saving energy and money with just a click of the Komfort Kontrol remote!

#### Remote control features:



Thermostat function



Light kit modulation



Flame height modulation



IPI to continuous pilot

\*

Fan speed modulation

Fireplace brochures are for advertising purposes only. Refer to the specific fireplace manual for installation.

# Bayport 36 Millivolt Option Controls





Thermostat Remote or Deluxe On/Off Remote

Wired or Wireless Wall Mount Thermostat



Wireless wall switch

In order to continually provide the highest quality product available, features/options, specifications & dimensions are subject to change. Refer to the unit installation manual for complete installation instructions. Installation must conform with local building codes. In some regions it may be possible that this appliance qualifies for an energy rebate. See your local dealer for details regarding promotions and qualifications.

Manufactured by Hussong Mfg. Co., Inc. 204 Industrial Park Drive, Lakefield, MN 56150 Phone 1-800-253-4904 www.kozyheat.com









For complete information on the Kozy Heat product line, please contact us at:

### FOR CALIFORNIA RESIDENTS ONLY California Proposition 65 Warning

WARNING: This product can expose you to chemicals including Carbon Monoxide, that is an externally vented by-product of fuel combustion, which is [are] known to the State of California to cause birth defects or other reproductive harm. For more information, visit www.P65Warnings.ca.gov.